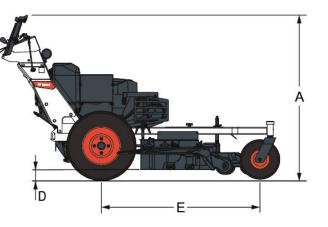


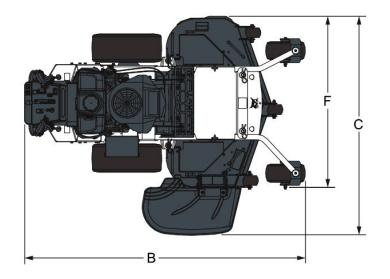
WB700 | M

Mowers Specifications

WB700 - 48"

Dimensions





- (A) Height
- (B) Overall Length
- (C) Overall Width (Chute Up)
- (C) Overall Width (Chute Down)
- (D) Cutting Height
- (E) Wheelbase
- (F) Cutting Width
- (G) Blade Length

1105.0 mm 1981.0 mm 1227.0 mm 1577.0 mm 38 - 114 mm 1168.0 mm 914.0 mm 16 in



WB700

Mowers Specifications

WB700 - 48"

Engine	
Model	Kaw FS541V
Engine power	11.1 kW
Displacement	603 cm ³
Fuel Capacity Air Filter	18.90 L Dual Element
	Duai Element
Electrical	
Charging System	15 A
Clutch	467 N
Deck	
Mower Deck	TufDeck Cutting System
Width	1219.0 mm
Adjustable Anti-Scalp Rollers	3.0
Cutting Height	38.0-114.0 mm
Blade Tip Speed	74.7 mps @ 3550 Engine rpm
Discharge Chute	Flexible Molded Polymer
Frame	
Front and Rear	1.5- x 2.5-inch Steel Tubing; Welded Steel Reinforced
	Frame
Machine Length	1981.0 mm
Machine Weight	357 kg
Transmission	
Туре	HG ZT-2800 Hydrostatic Transaxles
Pump Displacement	10 cm ³
Oil Capacity	4.40 L
Forward Speed	10.5 km/h
Reverse Speed	4.8 km/h
Wheels	
Drive Wheel Size	20 x 8
Front Caster Wheel Size	11 x 6 Semi-pneumatic
Caster Arm Attachment	Welded to Frame

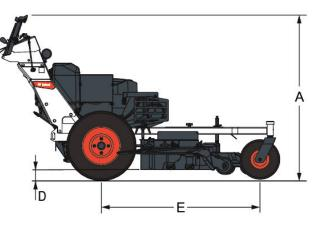



WB700 | M

Mowers Specifications

WB700 – 52"

Dimensions





- (A) Height (ROP's Up)
- (B) Overall Length
- (C) Overall Width (Chute Up)
- (C) Overall Width (Chute Down)
- (D) Cutting Height
- (E) Wheelbase
- (F) Cutting Width
- (G) Blade Length

1105.0 mm 1981.0 mm 1328.0 mm 1679.0 mm 38 - 114 mm 1168.0 mm 1321.0 mm 18 in



WB700

Mowers Specifications

WB700 – 52"

Engine	
Model	Kaw FS600V
Engine power	13.7 kW
Displacement	603 cm ³
Fuel Capacity	18.90 L
Air Filter	Dual Element
Electrical	
Charging System	15 A
Clutch	467 N
Deck	
Mower Deck	TufDeck Cutting System
Width	1320.0 mm
Adjustable Anti-Scalp Rollers	3.0
Cutting Height	38.0-114.0 mm
Blade Tip Speed	82.8 mps @ 3550 Engine rpm
Discharge Chute	Flexible Molded Polymer
Frame	
Front and Rear	1.5- x 2.5-inch Steel Tubing; Welded Steel Reinforced
	Frame
Machine Length	1981.0 mm
Machine Weight	377 kg
Transmission	
Туре	HG ZT-2800 Hydrostatic Transaxles
Pump Displacement	10 cm ³
Oil Capacity	4.40 L
Forward Speed	10.5 km/h
Reverse Speed	4.8 km/h
Wheels	
Drive Wheel Size	20 x 8
Front Caster Wheel Size	11 x 6 Semi-pneumatic
Caster Arm Attachment	Welded to Frame